MathWorks Aerospace and Defense Conference'07

June 5-6 Manhattan Beach Marriott Manhattan Beach, CA

MATLAB/Simulink Modeling for Aircraft Propulsion System Interactions

Ernie Hodge Modelogics

Dr. Jeff Dalton AVETEC



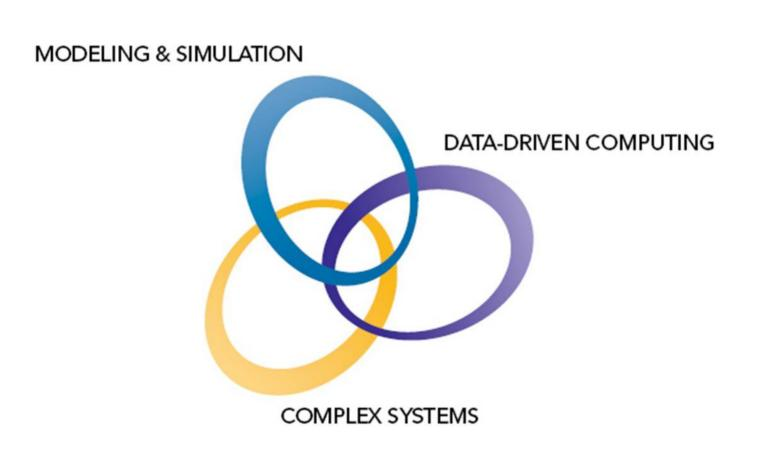
Presentation Outline

Motivation and Vision for Complex System Integration - Dr. Jeff Dalton through Modeling and Simulation

- Development of Simulink Blockset for aircraft/engine thermal management systems
- Planned applications of new thermal management Simulink Blockset
- Ernie Hodge
- Example application ("Generic" Fighter Aircraft Model)

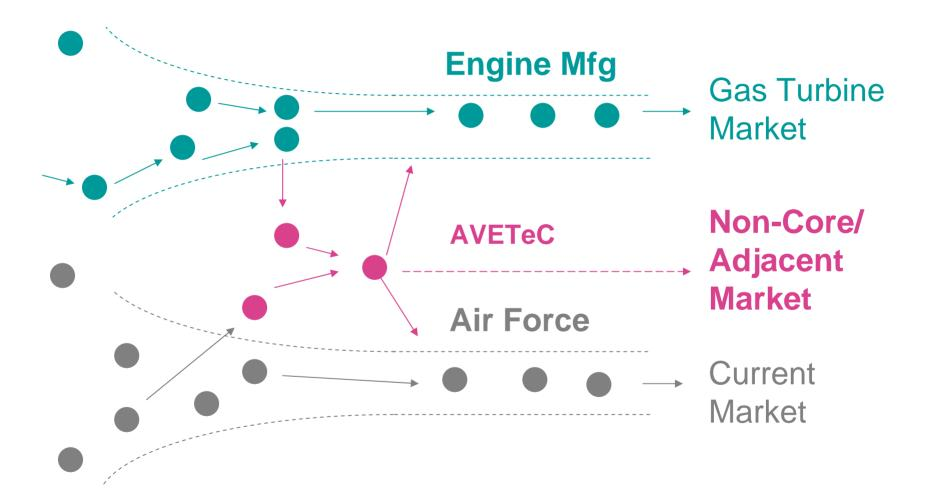


Strategic Vision



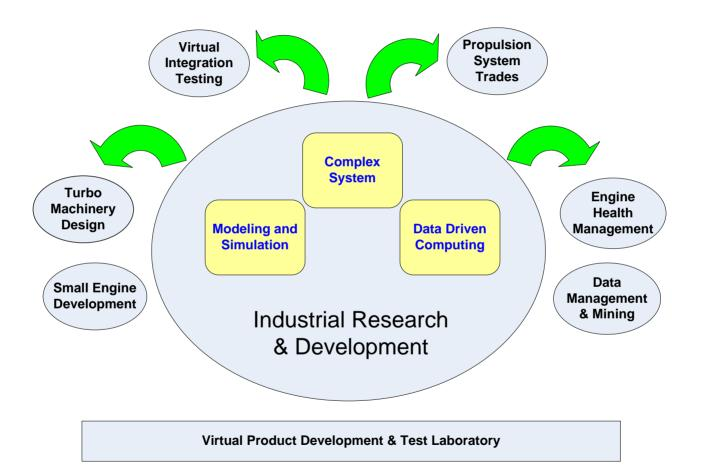


Open Innovation Business Model





Product Conceptualization





Development of Simulink Blockset

For Aircraft/Engine Thermal Management Systems

Project Summary

- Completed conversion of all Model Engineer (ME) components (as necessary) from Visual Basic (VB) to MATLAB/Simulink
 ~50 components converted in 2006-2007
- Verified all components by comparing VB results with Simulink results
- Completed two aircraft system models using the Simulink ME Libraries
 - Vapor Cycle System
 - Air Cycle System
- Integrated GE Engine Cycle and GE Engine TMS models with ME aircraft
 - Supported integration of these models with Lockheed Long Range Strike transient Simulink model, as part of a separate contract with Lockheed Martin



New Simulink Blockset Developed

For Thermal Management Systems

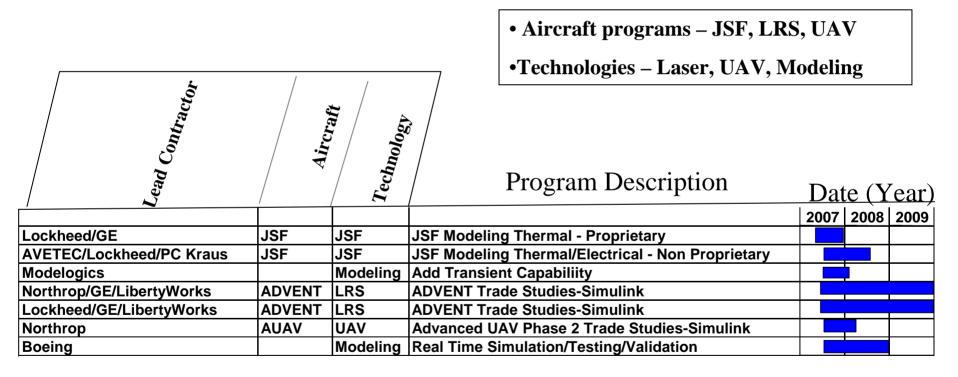
Simulink Libraries

- •Thermal System Library
- Vapor Cycle Library
- •Tools Library
- •Sources Library
- •Sinks Library
- •Utilities Library
- •Example model Library
 - ► <u>Vapor Cycle</u>
 - ➢Air Cycle System



Planned Applications of New Blockset

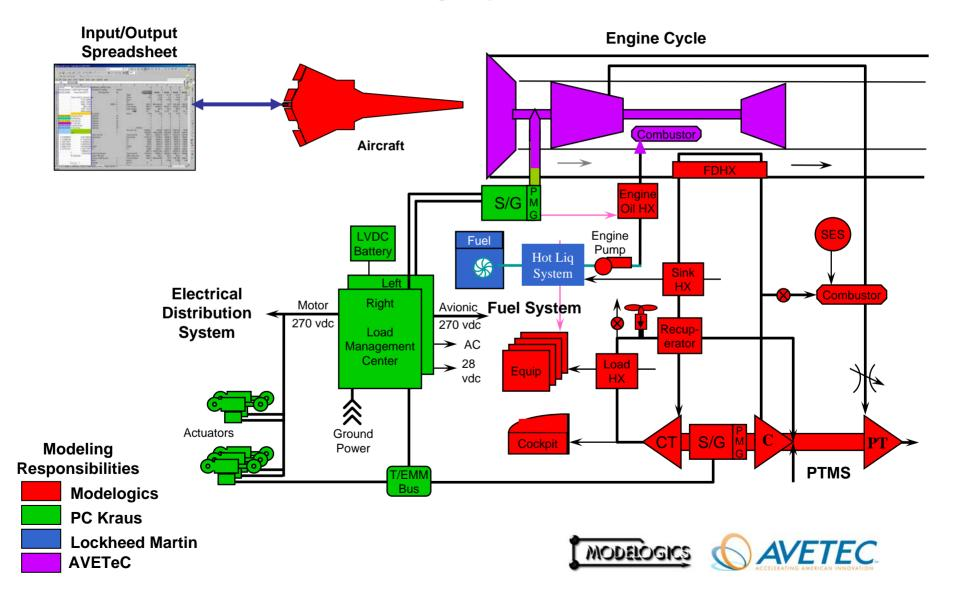
Focused on Thermal Management Systems





Integrated Engine and Aircraft Architecture Thermal and Electrical Systems

Modeling Responsibilities



MATLAB/Simulink Modeling for Aircraft Propulsion System Interactions



